## The First World War – **Descriptive Writing**

Why do you think so many men volunteered to fight in the War?

Some questions

to think about

How do you think they felt about going to war? Why? What emotions would be going through those soldiers' heads? Would those emotions change when they finally arrived at the fighting? Why? Why not?

The First World War began in 1914 and finished in 1918.

When the War began, many, many British men volunteered to join the armed forces and fight.

In the first weekend of the war in 1914, 100 men an hour (3,000 a day) signed up. 54 million posters were issued, 8 million letters were sent, 12,000 meetings were held, and 20,000 speeches were given by military spokespeople. By the end of 1914 1,186,337 men had

enlisted.

Context

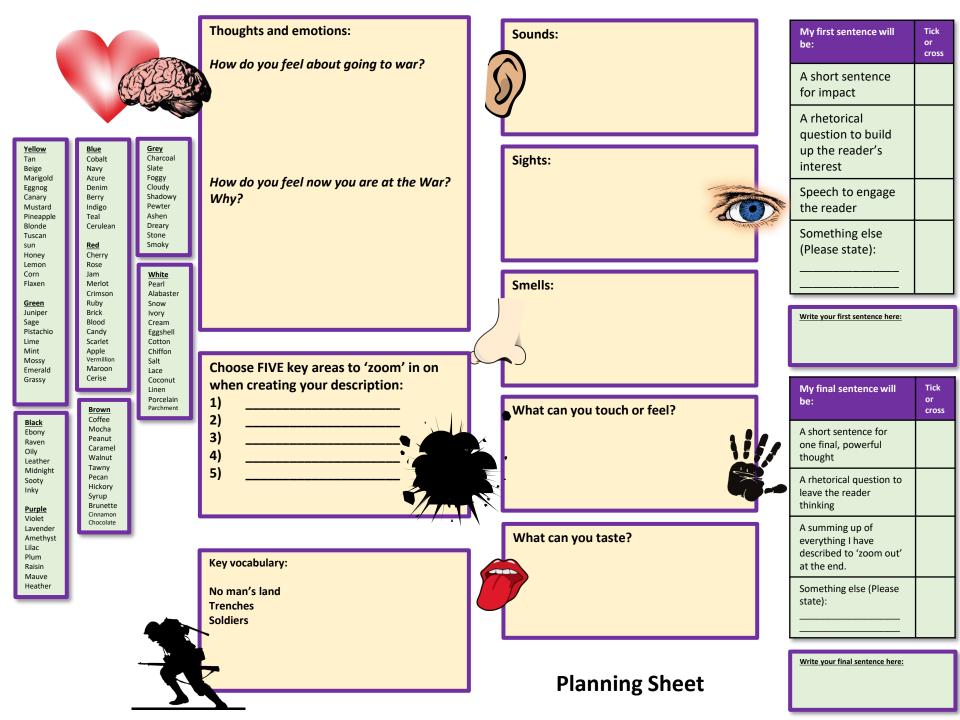
## Learning outcomes



To describe the experience of being in The First World War through descriptive writing.

Today we are going to plan a descriptive piece about being in the First World War

Using your understanding of the thoughts and feelings of soldiers going off to war to add ideas to your 'thoughts and feelings' box on the planning sheet on slide 4.



Resources to help you...

The next few slides have a selection of resources that you can use to help you with your descriptive writing piece.



We're going to watch a short documentary about fighting in the War now

https://www.youtube.com/watch?v= G4ZY66BG38

As we watch, make notes on your planning sheet about what you could see, hear, feel, taste and touch.

Extension: Add any technical or specific vocabulary to the box on the bottom of the sheet.

Now we're going to listen to some of the sounds soldiers might have heard during the War

When there was no fighting the soldiers would wait in the trenches for the conflict to begin. Shells could be heard dropping in the distance occasionally, but very often it was eerily quiet.

However, when the fighting was taking place hundreds of shells would be dropped. This is what it would have sounded like:

https://www.youtube.com/watch?v=mRPFQMO8yX4

https://www.youtube.com/watch?v=dv4DrUEy1IA

Add to your planning sheet as we listen.

Extension: How would these sounds make you feel if you were there? Why? Add these notes to your planning sheet.

Now we're going to watch a few videos that show us what being in the War was like and what we would see and feel

When there was no fighting the soldiers would wait in the trenches for the conflict to begin. This led to severe boredom but also constant anxiety and worry about when the fighting would begin.

However, when the fighting was taking place there would have been people preparing to fight, going 'over the top' into no man's land, shots being fired, shells being dropped and more. It would have been a cacophony of noises, action and terror.

Add to your planning sheet as we watch these clips:

https://www.youtube.com/watch?v=-Tv5gBa9DQs

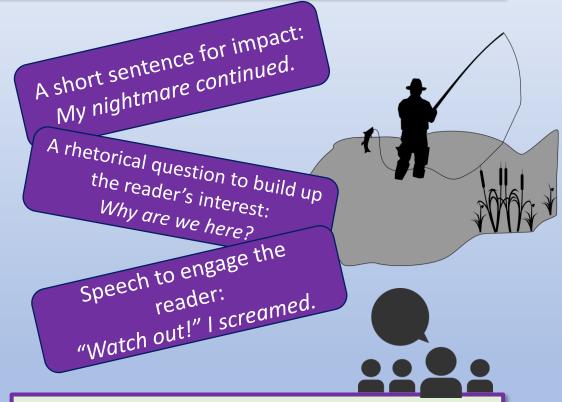
https://www.youtube.com/watch?v=4zBQGY\_p4QM

Extension: How would these sights make you feel if you were there? Why? Add these notes to your planning sheet.



## What are the best ways to **begin** a descriptive writing piece?

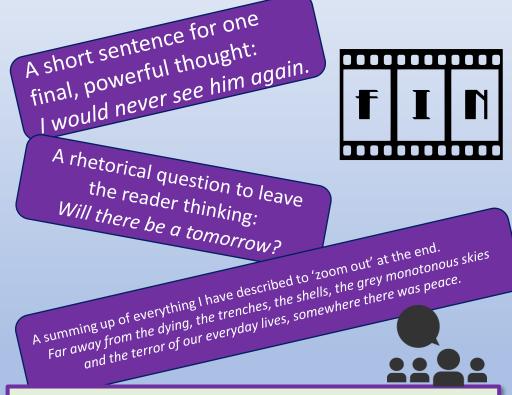
Remember that you want to hook your reader into the description. That means carefully choosing an opening sentence that will engage the reader straight away and make them want to carry on reading the whole piece.



Discuss: What do you think is the most effective way to begin a description of the First World War and why? Be prepared to share your ideas.

## What are the best ways to **end** a descriptive writing piece?

Remember that you want to have a powerful impact on your reader at the end. That means carefully choosing a closing sentence that will really have an effect on the reader at the end of your piece.



Discuss: What do you think is the most effective way to end a description of the First World War and why? Be prepared to share your ideas. Now we'll write out our descriptions of experiencing the trenches and the First World War

It was like something I had never seen before. In front of me...